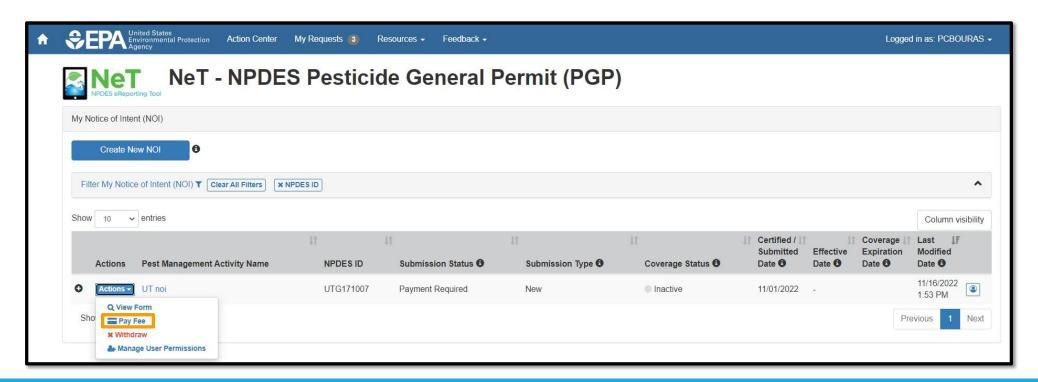
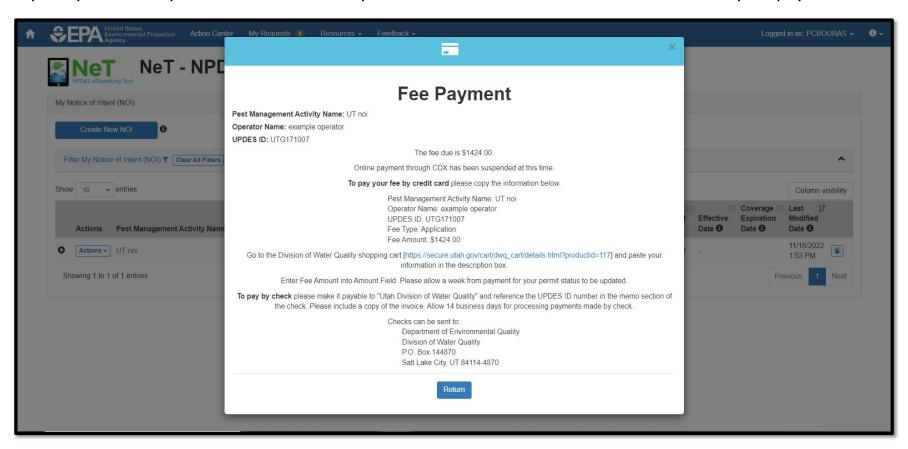
Utah NeT PGP for Permit Fee Payment

- Fee payment **should be made in NeT**, using the Chase Portal via Visa, Mastercard, American Express, Discover or Electronic Check.
- Click on the Actions drop down for your NOI. Click Pay Fee action in Actions drop down to open Fee Payment modal.



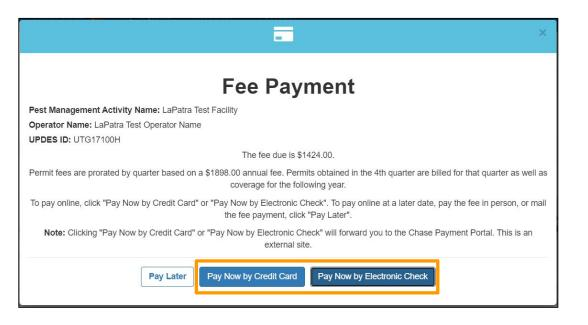
Permittee Payment modal as currently exists (as of 12/5/2022)

This is a temporary modal only shown when Chase Payment Portal is disabled. The UT RA will record your payment in NeT.



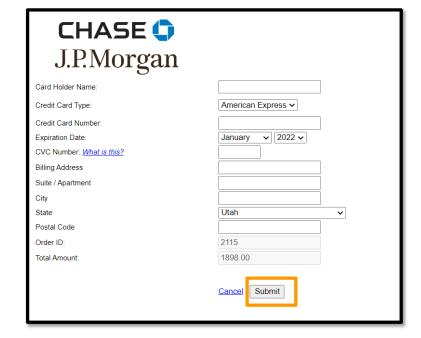
Permittee Payment modal coming soon

This Fee Payment modal is what the Permittees will see when Chase Payment Portal is enabled. The payment will automatically be recorded in NeT.

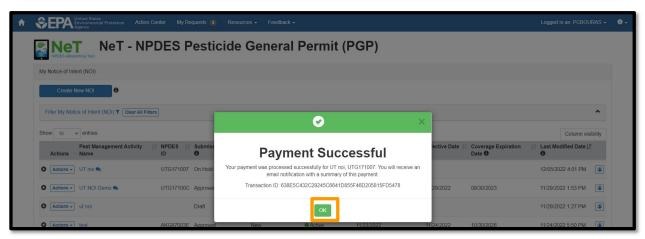


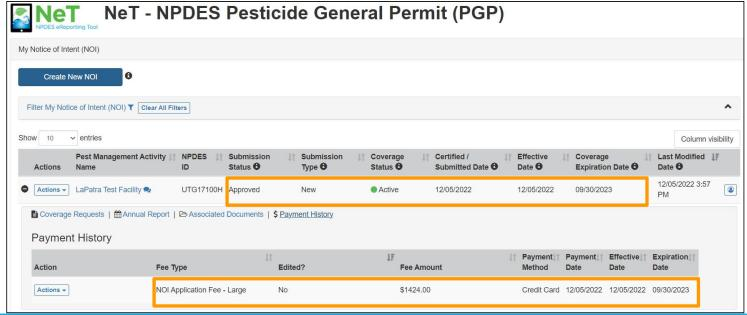
Click Pay Now by Credit Card to pay via Chase Payment Portal.

Enter your payment information and click Submit.



Permittee payment was successful.





The Utah RA will have to approve your NOI, then it will show as 'Active' under the Coverage Status with the Effective and Expiration Dates.

If you are unable to pay through CDX, please click on the blue link to make your fee payment:

Please REMIT payment to the Utah Division of Water Quality through our online portal:

- Go to Water Quality Shopping Cart
- Select Invoice Payment
- In the Description box, include your invoice number and permit number*
- In the Amount box, include the fee amount
- Add to Cart
- View Your Cart, review item and amount
- Select Checkout, complete required information and Submit